

SWS-050 Visibility Sensor Datasheet



Monitors visibility and obstruction to vision caused by dust, fog, rain, drizzle, snow and hail

Designed for easy integration with intelligent systems such as weather stations and aviation applications

KEY FEATURES & BENEFITS

- 10m to 40km measurement range
- Compact forward scatter design
- Not affected by local lights
- Easily installed by one person
- Hood heating for use in extreme environments
- Easy integration of Biral ALS-2 ambient light sensor
- Comprehensive self-test and maintenance data
- 3 Years warranty

The SWS-050 is optimised for use in applications where accurate and reliable visibility measurements are required. The forward scatter measurement principle and compact design ensure the output is both accurate and reliable in all weather conditions. The inclusion of hood heating and advanced self-test features as standard makes the SWS-050 Biral's most cost effective solution for visibility measurement.

Visibility Measurement

The measurement of visibility by forward scatter as used by the SWS-050 is now widely accepted and seen as having significant advantages over more traditional techniques such as the use of transmissometers or backscatter sensors. Backscatter sensors share the SWS-050's advantage of being compact however the backscatter signal is strongly dependent on the type of obstruction to vision resulting in poor accuracy and limited upper range. Transmissometers were once considered the standard method for visibility measurement due to their direct measurement of visibility however, their limited measurement range, high cost of acquisition, large size and significant maintenance costs have resulted in their use being limited to a few specialist applications. The SWS-050 by contrast is compact, requires little maintenance and has a visibility range of 10m to 40km, whilst its measurement performance is proven to be comparable to that of a transmissometer. The calibration of the SWS sensor family was undertaken in accordance with the recommendations of ICAO 9328 and is traceable to a

national weather service transmissometer.

Visibility is reported as averaged forward scatter Meteorological Optical Range (MOR) with a fixed measurement range of 10m to 40km. Reporting of atmospheric Extinction Coefficient (EXCO) can be selected by the user if required. The features and accuracy of the SWS-050 ensure it complies with ICAO and WMO specifications for aviation use including use in instrumented Runway Visual Range (RVR) systems.



Designed for aviation, roads, research and general meteorological use.

Applications

The SWS-050 is a very capable well specified general purpose visibility sensor that is used in a wide variety of applications and operating environments. With the same accuracy and reliability as other members of the SWS sensor series the ICAO 9328 compliant design and seamless integration with the ALS-2 Ambient Light Sensor allow the SWS-050 to be used for both general visibility monitoring and as part of instrumented RVR systems.

The 10m to 40km measurement range coupled with advanced self-test make the sensor well suited for weather station use. Window contamination monitoring and compensation ensure the results remain accurate even in challenging conditions. Where blowing snow is experienced the hood heaters, which are fitted as standard to the SWS-050, keep the optics clear and the sensor functioning correctly.

Interfacing and Connectivity

Like all SWS series sensors the SWS-050 is designed to be easy to use, with the ASCII text data message transmitted at user defined time periods or in response to a polled request using a



RS232, RS422 or RS485 interface. The standard data message provides averaged MOR however the user can select an EXCO output if preferred. The only option available for the SWS-050 is an interface to the ALS-2 Ambient Light Sensor for use in aviation applications where RVR information is required. The ALS-2 Ambient Light Sensor data is appended to the standard sensor data message simplifying both the installation and data processing.

Maintenance and Cost of Ownership

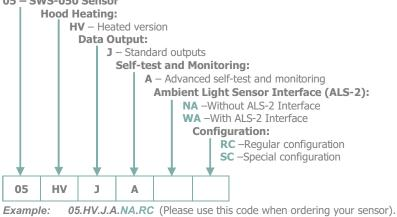
To keep track of the operational status of the sensor, abbreviated self-test information is included in every data message with a full self-test report available on request. The SWS-050 has a series of features that reduce maintenance requirements to a minimum whilst ensuring accurate and reliable operation. These features include contamination monitoring on all windows which automatically corrects the output data and provides two stage warnings allowing maintenance to be performed as efficiently as possible. Calibration checks and recalibration are simple and quickly accomplished in the field by a single person. The need for such procedures is limited however as the stability of the light source and receiver circuitry is such that recalibration intervals are typically measured in years.

The SWS-050 is DC powered with the capability to accept separate supplies for sensor electronics and the high power hood heaters. Hood heating is only required in regions where blowing snow is encountered and to conserve power the heaters are only active when the temperature drops below 4°C.



Sensor Configuration Information

For a detailed explanation of the configuration options please refer to the table below. ${\bf 05-SWS-050\ Sensor}$



Configuration Options Explained

Option	n Description	
Heating Options	Heated hoods are available to stop snow from accumulating around the optical windows. The sensor is fitted with hood heating as standard. No other option available.	
	Option HV: Hood heating included	
Data Output	The sensor has RS232, RS422 and RS485 serial output capabilities. Both MOR and EXCO are available in the serial data output. No other options are available.	
	Option J: Standard outputs (RS232 and RS422/RS485)	
Self-Test & Monitoring	The sensor is provided with Advanced Self-Test capability. Advanced self-test capability provides monitoring of all the essential sensor functions, including contamination of the transmitter and receiver windows, plus receiver sensitivity monitoring. Advanced self-test capability provides greater measurement confidence in applications where different levels of contamination may occur on the sensor windows, for example where strong or gusty winds are experienced. No other options are available.	
	Option A: Advanced Self-Test	
ALS-2 Interface	The sensor may be configured to allow direct connection of the ALS-2 Ambient Light Sensor. The Ambient Light Sensor is typically used in airport applications where Runway Visual Range must be calculated.	
	Option NA:Without Ambient Light Sensor InterfaceOption WA:With Ambient Light Sensor Interface	
Configuration	Reserved for customer specific configurations.	
	Option RC:No customer specific configuration.Option SC:Special customer specific configuration.	



SWS-050 Visibility Sensor Specifications



Visibility Measurement

Measures	Visibility (MOR) and
	Extinction Coefficient (EXCO)
Output	Serial data
Range (visibility)	10m to 40km
Measurement Error	\leq 4.5% at 600m, \leq 5.0% at 1,500m, \leq 5.1% at 2km, \leq 12.5% at 15km, \leq 20% at 30km
Measurement principle	Forward scatter meter with 39° to 51° angle

Outputs and Reports

Output rate (seconds)	10 to 300 (selectable)
Serial outputs	RS232, RS422 and RS485

Power Requirements

Sensor power	9-36 Vdc
Hood heating power	24 Vac or Vdc
Basic sensor	3.5 W
Window heaters	1.7 W
Hood heaters	24 W

Additional Features

Hood heaters	Fitted as standard
Window contamination	Fitted as standard to both sensor head
monitoring	windows

Environmental

Operating temperature	-40°C to +60°C
Operating humidity	0 – 100% RH
Protection rating	IP66/IP67

Certification & Compliance

CE certified EMC compliance with EN61326-1997, 1998, 2001 RoHS and WEEE compliant

Physical

Material	Powder paint coated aluminium
Weight	4.3kg
(incl. mounting kit)	
Length	0.81m
Warranty	3 Years
Lifetime	>10 Years

Maintenance

Self-test capability	As standard
User confidence check	6 months recommended
Window cleaning	Automatic compensation and
	warnings
Field calibration	With optional calibration kit

Included with Sensor

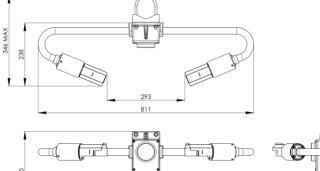
The SWS sensor is delivered in sturdy recyclable foam filled packaging with:

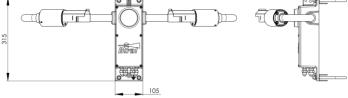
- Pole mounting kit (2x U-bolt and saddles)
- User manual and calibration certificates

Accessories – Optional

	110000001100	
	00.SWS.CABLE-D	SWS Series Data Cable per metre
	00.SWS.CABLE-P	SWS Series Power Cable per metre
	SWS.CAL	SWS Series Calibration Kit
	SWS.CASE	SWS Series Transit Case
	SWS.SK.100	SWS Series Spares Kit
	SWS.WTY100	1 Year extended warranty
	PW.MAINS	Mains Power Adaptor
One officiations and is at to remine and above and		at to review and change without

Specifications subject to review and change without notice. E&OE.





Dimensions in mm



Turfschipper 114 2292 JB Wateringen tel.: +31 174 272330 e-mail: info@catec.nl www.catec.nl

